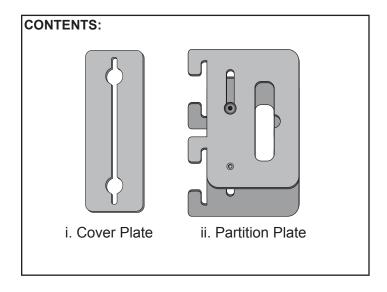
★ Kensington®

Installation Instructions PARTITION CABLE ANCHOR



Technical Support 1-800-535-4242 (US and Canada) • (650-572-2700) www.kensington.com

Limited Lifetime Warranty

KENSINGTON COMPUTER PRODUCTS GROUP ("KENSINGTON") warrants only to the original purchaser of this product from a Kensington-authorized reseller or distributor that this product will be free from defects in material and workmanship under normal use and service. Kensington reserves the right, before having any obligation under this limited warranty, to inspect the damaged Kensington product, and all costs of shipping the Kensington product to Kensington for inspection shall be borne solely by the purchaser. In order to recover under this limited warranty, Purchaser must make claim to Kensington within 60 days of occurrence, and must present acceptable proof of original ownership (such as original receipt, warranty card registration, on-line registration, or other documentation Kensington deems acceptable) for the product. KENSINGTON, at its option, shall repair or replace the defective unit covered by this warranty. Please retain the dated sales receipt as evidence of the original purchaser's date of purchase. You will need it for any warranty service. In order to keep this limited warranty in effect, the product must have been handled and used as prescribed in the instructions accompanying this warranty. This limited warranty does not cover any damage due to accident, misuse, abuse or negligence. This limited warranty is valid only if the product is used with the equipment specified on the product box. Please check product box for details or call KENSINGTON technical support. This limited warranty is non-transferable and does not apply to any purchaser who bought the product from a reseller or distributor not authorized by Kensington, including but not limited to purchases from internet auction sites. This warranty does not affect any other legal rights you may have by operation of law. Contact KENSINGTON at www.support.kensington.com or at one of the technical support numbers for warranty service procedures.



Kensington Computer Products Group A Division of ACCO Brands 333 Twin Dolphin Drive Sixth floor Redwood Shores, CA 94065

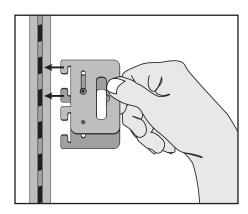
Kensington and the ACCO name and design are registered trademarks of ACCO brands. All other registered and unregistered trademarks are the property of their respective owners.

© 2009 Kensington Computer Products Group, a division of ACCO Brands. Any unauthorized copying, duplicating, or other reproduction of the contents hereof is prohibited without written consent from Kensington Computer Products Group. All rights reserved. 3/09

901-2293-00

KL

INSTALLING A PARTITION ANCHOR IN A WALL PARTITION



1. Open the Partition Plate (ii) and slide it 2. Close the Partition into the gaps in the wall's partition.

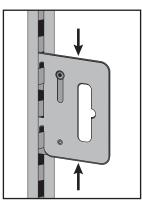
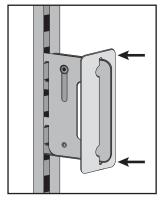
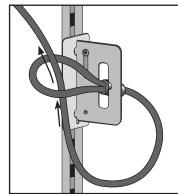


Plate by sliding both plates together.



3. Slide the Cover Plate (i) over the Partition Plate until it sits flush with the wall.



5. Slide the loop end of a security cable* through the slot in the Partition Plate and lasso the other end of the cable through the loop.

* Security cable lock not included.

5. Secure equipment according to the specific instructions for your individual cable and/or lock.